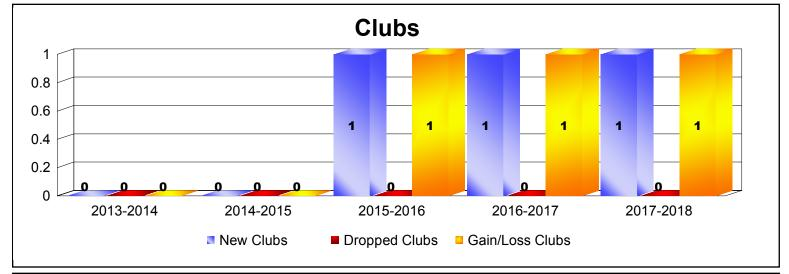
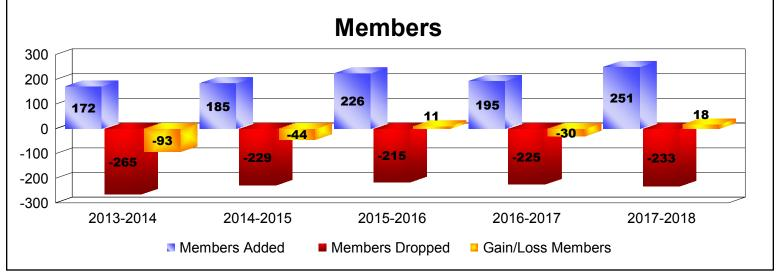
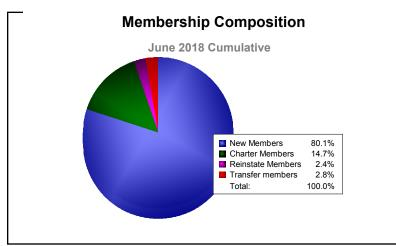
District 23 B

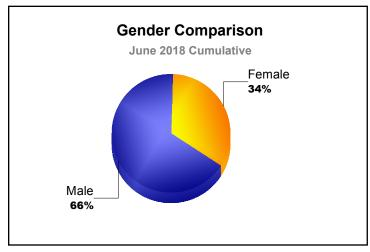
As of June 2018 Cumulative

Year	New Clubs	Dropped Clubs	Gain/ Loss Clubs	New Members	Charter Members	Reinstate Members	Transfer Members	Total Member Added	Total Members Dropped	Gain/ Loss Members
2013-2014	0	0	0	158	4	6	4	172	-265	-93
2014-2015	0	0	0	163	2	8	12	185	-229	-44
2015-2016	1	0	1	171	39	10	6	226	-215	11
2016-2017	1	0	1	142	38	10	5	195	-225	-30
2017-2018	1	0	1	201	37	6	7	251	-233	18
Average	1	0	1	167	24	8	7	206	-233	-28









MBR0065 Page 1 of 1 8/27/2018 9:21:20AM